



RACEPARTS HISTORIC 750 FORMULA SERIES



750 Motor Club Race Meeting
Snetterton 300
23rd June 2024



Timing & Results Provided by Timing Solutions Ltd

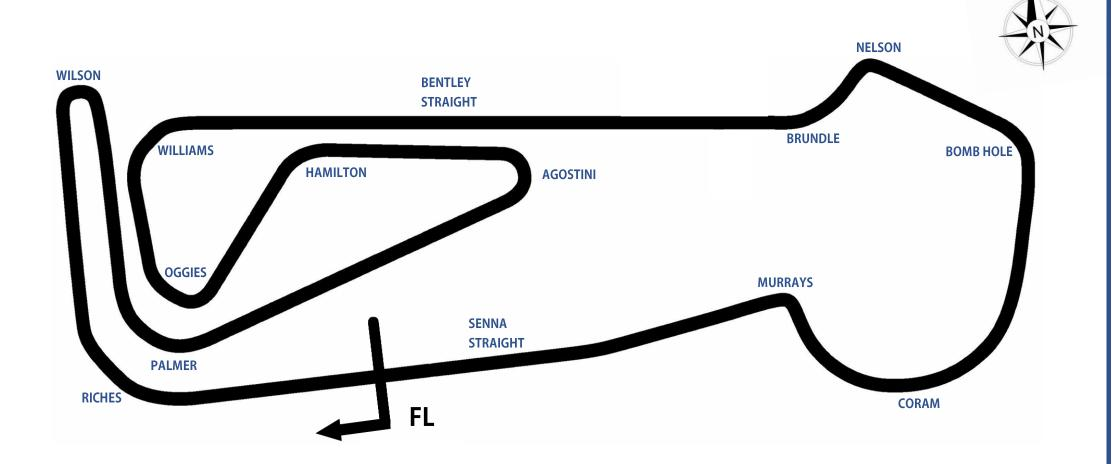
www.tsl-timing.com

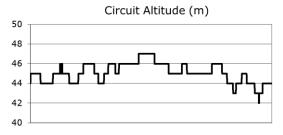


Snetterton 300 Circuit



Norwich, Norfolk, UK





Length	2.9689 miles 4.778 km 4778.0 m						
FL		52.46340 N	0.94476 E				
Pit Entry	4572m	52.46364 N	0.94774 E				
Pit Exit	40m after FL	52.46338 N	0.94420 E				
Pit Entry - Pit Exit	246m, 17.7S @ 50kph, 14.7s @ 60kph						



QUALIFYING - RACE 17 - CLASSIFICATION



POS	NO	CL	PIC NAME	ENTRY	TIME	ON	LAPS	GAP	DIFF	MPH
1	29	С	¹ John VILLAGE	Village V2	2:33.711	4	6			69.53
2	27	С	2 Richard PRIOR	DNC Mk3	2:35.975	5	6	2.264	2.264	68.52
3	31	D	¹ Gregg CATTON	Dison Type 64	2:38.706	4	4	4.995	2.731	67.34
4	7	С	3 Graham WILSON	Time 3B	2:40.012	5	5	6.301	1.306	66.79
5	99	С	4 David LEWIS	Jeffrey MK1B	2:41.593	5	6	7.882	1.581	66.14
6	18	В	1 Timothy ROEBUCK	Austin 7 Special	2:46.497	4	6	12.786	4.904	64.19
7	69	Α	1 Hugo PICKUP	Austin 7 Ulster Rep	2:48.372	5	5	14.661	1.875	63.47
8	26	С	5 Mike WHITBY	Centaur Mk16	2:49.125	4	5	15.414	0.753	63.19
9	13	С	6 Ben BOULT	Centaur Mk16	2:50.111	5	5	16.400	0.986	62.83
10	11	В	2 James MILES	Austin 7 Monoposto	2:53.724	2	6	20.013	3.613	61.52
11	5	С	7 Michael HARVEY	JB Special	2:54.030	4	4	20.319	0.306	61.41
12	41	С	8 Christopher JONES	DNC LHD	2:56.250	4	5	22.539	2.220	60.64
13	6	Α	2 Richard VERHEYDE	N Austin Ulster Badfrog	2:57.967	5	5	24.256	1.717	60.05
14	22	Α	3 Charlie PLAIN-JONE	S Austin 7 Cowley Special	2:59.023	5	5	25.312	1.056	59.70
15	44	С	9 Jon MCDONALD	Marrow H750F	3:07.347	2	2	33.636	8.324	57.04
16	4	С	10 Richard LONG	JGS 7	3:10.800	4	5	37.089	3.453	56.01

Clerk Of Course: Lynne Spurr

Weather / Track : Bright / Dry These results are provisional until the conclusion of any judicial and technical matters.

Stewards:

Date: 23/06/2024 Start: 09:22 Finish: 09:37 Snetterton 300: 2.9689 miles



Timekeeper: Rob Cook

QUALIFYING - RACE 17 - LAP ANALYSIS

DIFF = Difference To Personal Best Lap

DIFF = Difference To Personal Best Lap							
P1	29 John VIL	LAGE					
LAP	LAP TIME	DIFF	MPH	TIME OF DAY			
1 -	2:44.773	11.062	64.86	09:25:19.885			
2 -	2:35.790	2.079	68.60	09:27:55.675			
3 -	2:35.329 (3)	1.618	68.80	09:30:31.004			
4 -	2:33.711 (1)	0.000	69.53	09:33:04.715			
5 - 6 -	2:33.947 (2) 2:37.062	0.236 3.351	69.42 68.05	09:35:38.662 09:38:15.724			
			00.03	09.30.13.724			
P2	27 Richard	PRIOR					
LAP	LAP TIME	DIFF	MPH	TIME OF DAY			
1 -	3:18.231	42.256	53.91	09:26:16.299			
2 -	2:46.621	10.646	64.14	09:29:02.920			
3 - 4 -	2:46.365	10.390	64.24	09:31:49.285			
4 - 5 -	2:37.622 (2) 2:35.975 (1)	1.647	67.80 68.52	09:34:26.907 09:37:02.882			
6 -	2:42.963 (3)	6.988	65.58	09:39:45.845			
			00.00	00.00.40.040			
P3	31 Gregg C	ATTON					
LAP	LAP TIME	DIFF	MPH	TIME OF DAY			
1 -	3:11.955	33.249	55.68	09:26:14.653			
2 -	5:53.986 P	3:15.280	30.19	09:32:08.639			
3 - 4 -	2:46.703 2:38.706 (1)	7.997	64.11 67.34	09:34:55.342 09:37:34.048			
			07.34	09.37.34.046			
P4	7 Graham	WILSON					
LAP	LAP TIME	DIFF	MPH	TIME OF DAY			
1 -	3:09.036	29.024	56.53	09:26:10.201			
2 -	2:46.957	6.945	64.01	09:28:57.158			
3 -	2:42.941 (3)	2.929	65.59	09:31:40.099			
4 - 5 -	2:42.581 (2) 2:40.012 (1)	2.569	65.74 66.79	09:34:22.680 09:37:02.692			
			00.79	09.37.02.092			
P5	99 David LE	EWIS					
LAP	LAP TIME	DIFF	MPH	TIME OF DAY			
1 -	3:12.027	30.434	55.65	09:26:11.868			
2 -	2:47.915	6.322	63.65	09:28:59.783			
3 - 4 -	2:42.567 (3) 2:44.357	0.974 2.764	65.74	09:31:42.350			
5 -	2:41.593 (1)	2.704	65.02 66.14	09:34:26.707 09:37:08.300			
6 -	2:42.337 (2)	0.744	65.83	09:39:50.637			
				1			
P6	18 Timothy						
LAP	LAP TIME	DIFF	MPH F6 14	TIME OF DAY			
1 - 2 -	3:10.365	23.868	56.14	09:25:52.375			
2 - 3 -	2:50.061 2:47.437 (3)	3.564 0.940	62.84 63.83	09:28:42.436 09:31:29.873			
4 -	2:46.497 (1)	0.040	64.19	09:34:16.370			
5 -	2:46.676 (2)	0.179	64.12	09:37:03.046			
6 -	2:54.720	8.223	61.17	09:39:57.766			
P7	69 Hugo Pl	CKUP					
LAP	LAP TIME	DIFF	MPH	TIME OF DAY			
1 -	3:23.762	35.390	52.45	09:26:12.052			
2 -	3:04.233 (2)	15.861	58.01	09:29:16.285			
3 -	4:16.567 P	1:28.195	41.65	09:33:32.852			
4 -	2:57.313	8.941	60.27	09:36:30.165			
5 -	2:48.372 (1)	-	63.47	09:39:18.537			
	` '						

DIFF = Difference To Personal Best Lap								
P8 26 Mike WHITBY								
LAP	LAP TIME	DIFF	MPH	TIME OF DAY				
1 -	3:14.859	25.734	54.85	09:26:07.736				
2 -	2:55.319	6.194	60.96	09:29:03.055				
3 -	2:53.932 (3)	4.807	61.44	09:31:56.987				
4 -	2:49.125 (1)		63.19	09:34:46.112				
5 -	2:50.434 (2)	1.309	62.71	09:37:36.546				
P9	13 Ben BOU	ILT						
LAP	LAP TIME	DIFF	MPH	TIME OF DAY				
1 -	3:12.352	22.241	55.56	09:26:07.680				
2 -	2:53.711	3.600	61.52	09:29:01.391				
3 -	2:52.187 (3)	2.076	62.07	09:31:53.578				
4 -	2:50.824 (2)	0.713	62.56	09:34:44.402				
5 -	2:50.111 (1)		62.83	09:37:34.513				
P10	11 James M	ILES						
LAP	LAP TIME	DIFF	MPH	TIME OF DAY				
1 -	3:02.126	8.402	58.68	09:25:40.329				
2 -	2:53.724 (1)	0.707	61.52	09:28:34.053				
3 -	2:56.511	2.787	60.55	09:31:30.564				
4 - 5	2:55.715 (2)	1.991	60.82	09:34:26.279				
5 - 6 -	2:56.051 (3) 2:58.421	2.327 4.697	60.71 59.90	09:37:22.330 09:40:20.751				
			J9.90 	U9.4U.ZU./51				
P11	5 Michael I							
LAP	LAP TIME	DIFF	MPH	TIME OF DAY				
1 -	3:03.961	9.931	58.09	09:29:29.234				
2 -	3:00.215 (3)	6.185	59.30	09:32:29.449				
3 - 4 -	2:54.150 (2)	0.120	61.37	09:35:23.599				
	2:54.030 (1)		61.41	09:38:17.629				
P12	41 Christop	her JONES	S					
LAP	LAP TIME	DIFF	MPH	TIME OF DAY				
1 -	3:37.271	41.021	49.19	09:26:21.867				
2 -	3:13.924	17.674	55.11	09:29:35.791				
3 -	2:59.187 (2)	2.937	59.64	09:32:34.978				
4 -	2:56.250 (1)	2 400	60.64	09:35:31.228				
5 - 2:59.679 (3) 3.429			59.48	09:38:30.907				
P13 6 Richard VERHEYDEN								
P13	6 Richard	VERHEYD	EN					
LAP	LAP TIME	DIFF	MPH	TIME OF DAY				
LAP	13:18.216	DIFF 20.249	MPH 53.92	09:25:57.866				
1 - 2 -	LAP TIME 3:18.216 3:00.020	DIFF 20.249 2.053	MPH 53.92 59.37	09:25:57.866 09:28:57.886				
1 - 2 - 3 -	3:18.216 3:00.020 2:58.951 (3)	DIFF 20.249 2.053 0.984	MPH 53.92 59.37 59.72	09:25:57.866 09:28:57.886 09:31:56.837				
1 - 2 - 3 - 4 -	LAP TIME 3:18.216 3:00.020 2:58.951 (3) 2:58.108 (2)	DIFF 20.249 2.053	MPH 53.92 59.37 59.72 60.00	09:25:57.866 09:28:57.886 09:31:56.837 09:34:54.945				
1 - 2 - 3 - 4 - 5 -	3:18.216 3:00.020 2:58.951 (3) 2:58.108 (2) 2:57.967 (1)	DIFF 20.249 2.053 0.984 0.141	MPH 53.92 59.37 59.72 60.00 60.05	09:25:57.866 09:28:57.886 09:31:56.837				
1 - 2 - 3 - 4 -	LAP TIME 3:18.216 3:00.020 2:58.951 (3) 2:58.108 (2)	DIFF 20.249 2.053 0.984 0.141	MPH 53.92 59.37 59.72 60.00 60.05	09:25:57.866 09:28:57.886 09:31:56.837 09:34:54.945				
1 - 2 - 3 - 4 - 5 - P14	2:57.967 (1) LAP TIME 3:18.216 3:00.020 2:58.951 (3) 2:58.108 (2) 2:57.967 (1) 22 Charlie P	DIFF 20.249 2.053 0.984 0.141	MPH 53.92 59.37 59.72 60.00 60.05	09:25:57.866 09:28:57.886 09:31:56.837 09:34:54.945				
1 - 2 - 3 - 4 - 5 - P14 LAP 1 - 1 - 1 - 1 - 1 - 1 - 1 - 1 - 1 - 1 -	3:18.216 3:00.020 2:58.951 (3) 2:58.108 (2) 2:57.967 (1) 22 Charlie P	DIFF 20.249 2.053 0.984 0.141 PLAIN-JON DIFF 21.557	MPH 53.92 59.37 59.72 60.00 60.05 ES MPH 53.28	09:25:57.866 09:28:57.886 09:31:56.837 09:34:54.945 09:37:52.912 TIME OF DAY 09:26:07.535				
1 - 2 - 3 - 4 - 5 - P14 LAP 1 - 2 - 3 - 4 - 5 - 2 - 4 - 5 - 2 - 4 - 5 - 2 - 4 - 5 - 5 - 5 - 5 - 5 - 5 - 5 - 5 - 5	22 Charlie P LAP TIME 3:18.216 3:00.020 2:58.951 (3) 2:58.108 (2) 2:57.967 (1) 22 Charlie P LAP TIME 3:20.580 3:07.513	DIFF 20.249 2.053 0.984 0.141 PLAIN-JON DIFF 21.557 8.490	MPH 53.92 59.37 59.72 60.00 60.05 ES MPH 53.28 56.99	09:25:57.866 09:28:57.886 09:31:56.837 09:34:54.945 09:37:52.912 TIME OF DAY 09:26:07.535 09:29:15.048				
1 - 2 - 3 - 4 - 5 - P14 LAP 1 - 2 - 3 - 4 - 5 - 2 - 3 - 3 - 3 - 3 - 3 - 3 - 3 - 3 - 3	22 Charlie P LAP TIME 3:18.216 3:00.020 2:58.951 (3) 2:58.108 (2) 2:57.967 (1) 22 Charlie P LAP TIME 3:20.580 3:07.513 3:01.639 (2)	DIFF 20.249 2.053 0.984 0.141 PLAIN-JON DIFF 21.557 8.490 2.616	MPH 53.92 59.37 59.72 60.00 60.05 ES MPH 53.28 56.99 58.84	09:25:57.866 09:28:57.886 09:31:56.837 09:34:54.945 09:37:52.912 TIME OF DAY 09:26:07.535 09:29:15.048 09:32:16.687				
1 - 2 - 3 - 4 - 5 - P14 LAP 1 - 2 - 3 - 4 - 5 - 2 - 4 - 5 - 2 - 4 - 5 - 2 - 4 - 5 - 5 - 5 - 5 - 5 - 5 - 5 - 5 - 5	22 Charlie P LAP TIME 3:18.216 3:00.020 2:58.951 (3) 2:58.108 (2) 2:57.967 (1) 22 Charlie P LAP TIME 3:20.580 3:07.513	DIFF 20.249 2.053 0.984 0.141 PLAIN-JON DIFF 21.557 8.490	MPH 53.92 59.37 59.72 60.00 60.05 ES MPH 53.28 56.99	09:25:57.866 09:28:57.886 09:31:56.837 09:34:54.945 09:37:52.912 TIME OF DAY 09:26:07.535 09:29:15.048				

Printed - 09:41 Sunday, 23 June 2024

Historic 750 Formula Series QUALIFYING - RACE 17 - LAP ANALYSIS

DIFF = Difference To Personal Best Lap

P15	44 Jon MCDONALD							
LAP	LAP TIME	DIFF	MPH	TIME OF DAY				
1 - 2 -	3:14.566 3:07.347 (1)	7.219	54.93 57.04	09:26:21.363 09:29:28.710				

P16	4 Richard LONG								
LAP	LAP TIME	DIFF	MPH	TIME OF DAY					
1 -	3:31.215	20.415	50.60	09:26:04.803					
2 -	3:25.383	14.583	52.03	09:29:30.186					
3 -	3:13.136 (2)	2.336	55.33	09:32:43.322					
4 -	3:10.800 (1)		56.01	09:35:54.122					
5 -	3:14.624 (3)	3.824	54.91	09:39:08.746					

QUALIFYING - RACE 17 - STATISTICS

Competitors Started 16

 Planned Start
 2024-06-23 @ 09:20:00.000

 Actual Start
 2024-06-23 @ 09:22:30.128

 Finish Time
 2024-06-23 @ 09:37:34.047

Track Length 2.9689mi.

Total Laps 80

Total Distance Covered 237.5129mi.

Session Fastest Lap History

NO	CL	NAME	LAP TIME	TIME OF DAY	LAP	VEHICLE	
29	С	John VILLAGE	2:35.790	09:27:55.696	2	Village V2	
29	С	John VILLAGE	2:35.329	09:30:31.025	3	Village V2	
29	С	John VILLAGE	2:33.711	09:33:04.736	4	Village V2	

Flag History		Flag Statis	Flag Statistics					
TYPE	TIME OF DAY	TYPE	COUNT	TOTAL LAPS	TOTAL TIME			
GREEN	09:22:30.128	Green	1	6	18:13.467			
FINISH	09:37:34.047	Red	0	0	0.000			
		Safety Car	0	0	0.000			
		FCV	Λ	0	0.000			

Printed - 09:41 Sunday, 23 June 2024

QUALIFYING - RACE 17 - STATISTICS

CLASS: A 3 Starters

NO	NAME	LAP TIME	TIME OF DAY	LAP	VEHICLE
6	Richard VERHEYDEN	3:00.020	09:28:57.921	2	Austin Ulster Badfrog
6	Richard VERHEYDEN	2:58.951	09:31:56.872	3	Austin Ulster Badfrog
6	Richard VERHEYDEN	2:58.108	09:34:54.981	4	Austin Ulster Badfrog
6	Richard VERHEYDEN	2:57.967	09:37:52.948	5	Austin Ulster Badfrog
69	Hugo PICKUP	2:48.372	09:39:18.567	5	Austin 7 Ulster Rep

QUALIFYING - RACE 17 - STATISTICS

CLASS: B 2 Starters

NO	NAME	LAP TIME	TIME OF DAY	LAP	VEHICLE
11	James MILES	2:53.724	09:28:34.060	2	Austin 7 Monoposto
18	Timothy ROEBUCK	2:50.061	09:28:42.439	2	Austin 7 Special
18	Timothy ROEBUCK	2:47.437	09:31:29.877	3	Austin 7 Special
18	Timothy ROEBUCK	2:46.497	09:34:16.375	4	Austin 7 Special

QUALIFYING - RACE 17 - STATISTICS

CLASS: C 10 Starters

NO	NAME	LAP TIME	TIME OF DAY	LAP	VEHICLE	
29	John VILLAGE	2:35.790	09:27:55.696	2	Village V2	
29	John VILLAGE	2:35.329	09:30:31.025	3	Village V2	
29	John VILLAGE	2:33.711	09:33:04.736	4	Village V2	

QUALIFYING - RACE 17 - STATISTICS


CLASS: D 1 Starters

NO	NAME	LAP TIME	TIME OF DAY	LAP	VEHICLE
31	Gregg CATTON	2:38.706	09:37:34.052	4	Dison Type 64

Historic 750 Formula Series RACE 17 - GRID (15 minutes)







These results are provisional until the conclusion of any judicial and technical matters.

Snetterton 300: 2.9689 miles

These results are provisional until the conclus			
Clerk Of Course: Lynne Spurr	Stewards:	Timekeeper: Rob Cook	



RACE 17 - CLASSIFICATION

Race Distance: 6 Laps / 17.81 miles



POS	NO	CL	PIC	NAME	ENTRY	LAPS	TIME	GAP	DIFF	MPH	BEST	ON	GRD	$\uparrow\downarrow$
1	29	С	1	John VILLAGE	Village V2	6	15:25.807			69.26	2:31.259	4	1	0
2	31	D	1	Gregg CATTON	Dison Type 64	6	15:25.972	0.165	0.165	69.25	2:31.390	4	3	1
3	27	С	2	Richard PRIOR	DNC Mk3	6	15:50.778	24.971	24.806	67.44	2:36.225	4	2	-1
4	18	В	1	Timothy ROEBUCK	Austin 7 Special	6	16:13.638	47.831	22.860	65.86	2:38.710	6	6	2
5	99	С	3	David LEWIS	Jeffrey MK1B	6	16:14.723	48.916	1.085	65.79	2:38.954	6	5	0
6	13	С	4	Ben BOULT	Centaur Mk16	6	17:15.049	1:49.242	1:00.326	61.95	2:47.795	6	9	3
7	41	С	5	Christopher JONES	DNC LHD	6	17:17.346	1:51.539	2.297	61.81	2:48.586	5	12	5
8	26	С	6	Mike WHITBY	Centaur Mk16	6	17:17.514	1:51.707	0.168	61.80	2:48.973	6	8	0
9	69	Α	1	Hugo PICKUP	Austin 7 Ulster Rep	6	17:18.845	1:53.038	1.331	61.73	2:48.738	5	7	-2
10	5	С	7	Michael HARVEY	JB Special	6	17:32.022	2:06.215	13.177	60.95	2:52.120	5	11	1
11	6	Α	2	Richard VERHEYDEN	Austin Ulster Badfrog	6	17:59.343	2:33.536	27.321	59.41	2:56.816	4	13	2
12	22	Α	3	Charlie PLAIN-JONES	Austin 7 Cowley Special	6	17:59.733	2:33.926	0.390	59.39	2:55.936	6	14	2
					NOT CLASSIFIED									
DNF	4	С		Richard LONG	JGS 7	3	10:09.550	3 Laps	3 Laps	52.60	3:10.829	2	16	
DNF	11	В		James MILES	Austin 7 Monoposto	1	3:00.740	5 Laps	2 Laps	59.13	3:00.740	1	10	
DNF	7	С		Graham WILSON	Time 3B	0							4	
DNF	44	С		Jon MCDONALD	Marrow H750F	0							15	
					FASTEST LAP									
	29	С		John VILLAGE	Village V2	4	2:31.259		70.66 n	nph	11	3.71 k	ph	_
	31	D		Gregg CATTON	Dison Type 64	4	2:31.390		70.59 mph		11	3.61 k	ph	
	18	В		Timothy ROEBUCK	Austin 7 Special	6	2:38.710		67.34 r	nph	10	8.37 k	ph	
	69	Α		Hugo PICKUP	Austin 7 Ulster Rep	5 2:48.738 63.34 mp		nph	101.93 kph					

Clerk Of Course: Lynne Spurr

Weather / Track : Sunny / Dry These results are provisional until the conclusion of any judicial and technical matters.

Stewards:

Date: 23/06/2024 Start: 13:38 Finish: 13:53 Snetterton 300: 2.9689 miles

Timekeeper: Rob Cook



Historic 750 Formula Series RACE 17 - LAP ANALYSIS

DIFF = Difference To Personal Best Lap

DIFF = Difference To Personal Best Lap									
P1	29 John VIL	LAGE							
LAP	LAP TIME	DIFF	MPH	TIME OF DAY					
1 -	2:42.228	10.969	65.88	13:40:49.382					
2 -	2:34.941	3.682	68.98	13:43:24.323					
3 -	2:33.381	2.122	69.68	13:45:57.704					
4 -	2:31.259 (1)		70.66	13:48:28.963					
5 -	2:32.245 (3)	0.986	70.20	13:51:01.208					
6 -	2:31.753 (2)	0.494	70.43	13:53:32.961					
P2	31 Gregg CA	NOTTA							
LAP	LAP TIME	DIFF	MPH	TIME OF DAY					
1 -	2:43.909	12.519	65.20	13:40:51.063					
2 -	2:33.239	1.849	69.74	13:43:24.302					
3 -	2:33.562	2.172	69.60	13:45:57.864					
4 -	2:31.390 (1)		70.59	13:48:29.254					
5 -	2:32.116 (3)	0.726	70.26	13:51:01.370					
6 -	2:31.756 (2)	0.366	70.42	13:53:33.126					
P3	27 Richard F	PRIOR							
LAP	LAP TIME	DIFF	MPH	TIME OF DAY					
1 -	2:45.129	8.904	64.72	13:40:52.283					
2 -	2:36.557 (3)	0.332	68.26	13:43:28.840					
3 -	2:36.406 (2)	0.181	68.33	13:46:05.246					
4 -	2:36.225 (1)	-	68.41	13:48:41.471					
5 -	2:37.963	1.738	67.66	13:51:19.434					
6 -	2:38.498	2.273	67.43	13:53:57.932					
P4	18 Timothy	ROEBUCK	<u> </u>						
LAP	LAP TIME	DIFF	MPH	TIME OF DAY					
1 -	2:53.042	14.332	61.76	13:41:00.196					
2 -	2:42.799	4.089	65.65	13:43:42.995					
3 -	2:39.745	1.035	66.90	13:46:22.740					
4 -	2:39.670 (2)	0.960	66.93	13:49:02.410					
5 -	2:39.672 (3)	0.962	66.93	13:51:42.082					
6 -	2:38.710 (1)	0.002	67.34	13:54:20.792					
P5	99 David LE	WIS							
LAP	LAP TIME	DIFF	MPH	TIME OF DAY					
		14.598							
1 -	2:53.552 2:43.894		61.58	13:41:00.706 13:43:44.600					
2 -		4.940	65.21 67.13						
3 - 1	2:39.198 (2)	0.244		13:46:23.798					
4 - 5 -	2:39.620 2:39.505 (3)	0.666 0.551	66.95	13:49:03.418					
6 -	2:38.954 (1)	0.551	67.00 67.24	13:51:42.923 13:54:21.877					
P6	13 Ben BOU	ILT							
LAP	LAP TIME	DIFF	MPH	TIME OF DAY					
1 -	3:02.006	14.211	58.72	13:41:09.160					
2 -	2:55.025	7.230	61.06	13:44:04.185					
3 -	2:52.095	4.300	62.10	13:46:56.280					
4 - 5	2:49.306 (3)	1.511	63.12	13:49:45.586					
5 - 6 -	2:48.822 (2) 2:47.795 (1)	1.027	63.30 63.69	13:52:34.408 13:55:22.203					
P7		her JONES							
	<u> </u>			TIME OF DAY					
LAP	LAP TIME	DIFF	MPH	TIME OF DAY					
1 -	3:03.954	15.368	58.10	13:41:11.108					
2 -	2:52.572	3.986	61.93	13:44:03.680					
3 -	2:52.427	3.841	61.98	13:46:56.107					

DIEE -	DIFF = Difference To Personal Best Lap									
01FF - 4 -	2:49.451 (2)	опат везт цар 0.865	63.07	13:49:45.558						
5 -	2:48.586 (1)	0.605	63.39	13:52:34.144						
6 -	2:50.356 (3)	1.770	62.73	13:55:24.500						
P8	26 Mike WH	ITBY								
LAP	LAP TIME	DIFF	MPH	TIME OF DAY						
1 -	3:00.391	11.418	59.24	13:41:07.545						
2 -	2:50.227 (2)	1.254	62.78	13:43:57.772						
3 - 4 -	2:53.615 2:53.504	4.642 4.531	61.56	13:46:51.387						
5 -	2:50.804 (3)	1.831	61.60 62.57	13:49:44.891 13:52:35.695						
6 -	2:48.973 (1)		63.25	13:55:24.668						
P9	69 Hugo PIC	KUP								
LAP	LAP TIME	DIFF	MPH	TIME OF DAY						
1 -	3:05.901	17.163	57.49	13:41:13.055						
2 -	2:52.558	3.820	61.93	13:44:05.613						
3 -	2:52.175	3.437	62.07	13:46:57.788						
4 - 5 -	2:49.240 (2) 2:48.738 (1)	0.502	63.15 63.34	13:49:47.028 13:52:35.766						
6 -	2:50.233 (3)	1.495	62.78	13:55:25.999						
P10	5 Michael H	HARVEY								
LAP	LAP TIME	DIFF	MPH	TIME OF DAY						
1 -	3:03.631	11.511	58.20	13:41:10.785						
2 -	2:54.599	2.479	61.21	13:44:05.384						
3 -	2:54.181 (3)	2.061	61.36	13:46:59.565						
4 - 5 -	2:52.195 (2) 2:52.120 (1)	0.075	62.06 62.09	13:49:51.760 13:52:43.880						
6 -	2:55.296	3.176	60.97	13:55:39.176						
P11	6 Richard \	/ERHEYD	EN							
LAP	LAP TIME	DIFF	MPH	TIME OF DAY						
1 -	3:09.829	13.013	56.30	13:41:16.983						
2 -	2:58.868	2.052	59.75	13:44:15.851						
3 -	2:58.161 (3)	1.345	59.99	13:47:14.012						
4 - 5 -	2:56.816 (1) 2:58.747	1.931	60.44 59.79	13:50:10.828 13:53:09.575						
6 -	2:56.922 (2)	0.106	60.41	13:56:06.497						
P12	22 Charlie P	LAIN-JON	ES							
LAP	LAP TIME	DIFF	MPH	TIME OF DAY						
1 -	3:09.577	13.641	56.37	13:41:16.731						
2 -	2:59.169	3.233	59.65	13:44:15.900						
3 - 4 -	2:58.584 (3)	2.648	59.84	13:47:14.484						
5 -	2:57.877 (2) 2:58.590	1.941 2.654	60.08 59.84	13:50:12.361 13:53:10.951						
6 -	2:55.936 (1)	2.001	60.74	13:56:06.887						
P13	4 Richard I	ONG								
LAD	LAP TIME	DIFF	MPH	TIME OF DAY						
LAP		0.700	53.54	13:41:26.765						
1 -	3:19.611 (2)	8.782	JJ.J-	13.41.20.703						
1 - 2 -	3:10.829 (1)		56.00	13:44:37.594						
1 - 2 - 3 -	3:10.829 (1) 3:39.110 (3)	28.281								
1 - 2 -	3:10.829 (1) 3:39.110 (3) 11 James M	28.281	56.00	13:44:37.594						
1 - 2 - 3 -	3:10.829 (1) 3:39.110 (3)	28.281	56.00	13:44:37.594						

Weather / Track : Sunny / Dry

RACE 17 - LAP CHART

LAP	1 @	13:40:49.382	LAP	2 @	13:43:24.302	LAP	3 @	13:45:57.704	LAF	4 @	13:48:28.963	LAF	5 @	13:51:01.208
NO	BEHIND	LAP TIME	NO	BEHIND	LAP TIME	NO	BEHIND	LAP TIME	NO	BEHIND	LAP TIME	NO	BEHIND	LAP TIME
29		2:42.228	31		2:33.239	29		2:33.381	29		2:31.259	29		2:32.245
31	1.681	2:43.909	29	0.021	2:34.941	31	0.160	2:33.562	31	0.291	2:31.390	31	0.162	2:32.116
27	2.901	2:45.129	27	4.538	2:36.557	27	7.542	2:36.406	27	12.508	2:36.225	27	18.226	2:37.963
18	10.814	2:53.042	18	18.693	2:42.799	18	25.036	2:39.745	18	33.447	2:39.670	18	40.874	2:39.672
99	11.324	2:53.552	99	20.298	2:43.894	99	26.094	2:39.198	99	34.455	2:39.620	99	41.715	2:39.505
26	18.163	3:00.391	26	33.470	2:50.227	26	53.683	2:53.615	26	1:15.928	2:53.504	41	1:32.936	2:48.586
11	18.512	3:00.740	41	39.378	2:52.572	41	58.403	2:52.427	41	1:16.595	2:49.451	13	1:33.200	2:48.822
13	19.778	3:02.006	13	39.883	2:55.025	13	58.576	2:52.095	13	1:16.623	2:49.306	26	1:34.487	2:50.804
5	21.403	3:03.631	5	41.082	2:54.599	69	1:00.084	2:52.175	69	1:18.065	2:49.240	69	1:34.558	2:48.738
41	21.726	3:03.954	69	41.311	2:52.558	5	1:01.861	2:54.181	5	1:22.797	2:52.195	5	1:42.672	2:52.120
69	23.673	3:05.901	6	51.549	2:58.868	6	1:16.308	2:58.161	6	1:41.865	2:56.816	6	2:08.367	2:58.747
22	27.349	3:09.577	22	51.598	2:59.169	22	1:16.780	2:58.584	22	1:43.398	2:57.877	22	2:09.743	2:58.590
6	27.601	3:09.829	4	1:13.292	3:10.829	4	2:19.000	3:39.110						
4	37.383	3:19.611												

Historic 750 Formula Series RACE 17 - LAP CHART

LAP	6 @	@ 13:53:32.961				
NO	BEHIND	LAP TIME				
29		2:31.753				
31	0.165	2:31.756				
27	24.971	2:38.498				
18	47.831	2:38.710				
99	48.916	2:38.954				
13	1:49.242	2:47.795				
41	1:51.539	2:50.356				
26	1:51.707	2:48.973				
69	1:53.038	2:50.233				
5	2:06.215	2:55.296				
6	2:33.536	2:56.922				
22	2:33 926	2:55 936				

Historic 750 Formula Series RACE 17 - POSITION CHART

		Lap		7	3	4	2	9
No	Name	Pos	1	"	(*)	4	4)	ا تا
29	VILLAGE	1	29	31	29	29	29	29
27	PRIOR	2	31	29	31	31	31	31
31	CATTON	3	27	27	27	27	27	27
7	WILSON	4	18	18	18	18	18	18
99	LEWIS	5	99	99	99	99	99	99
18	ROEBUCK	6	26	26	26	26	41	13
69	PICKUP	7	11	41	41	41	13	41
26	WHITBY	8	13	13	13	13	26	26
13	BOULT	9	5	5	69	69	69	69
11	MILES	10	41	69	5	5	5	5
5	HARVEY	11	69	6	6	6	6	6
41	JONES	12	22	22	22	22	22	22
6	VERHEYDEN	13	6	4	4			
22	PLAIN-JONES	14	4					
44	MCDONALD	15						
4	LONG	16						

RACE 17 - STATISTICS

Competitors Started 16

 Planned Start
 2024-06-23 @ 13:40:00.000

 Actual Start
 2024-06-23 @ 13:38:07.153

 Finish Time
 2024-06-23 @ 13:53:32.960

Track Length 2.9689mi.

Total Laps 76

Total Distance Covered 225.6372mi.

Session Fastest Lap History

NO	CL	NAME	LAP TIME	TIME OF DAY	LAP	VEHICLE	
29	С	John VILLAGE	2:42.228	13:40:49.403	1	Village V2	
31	D	Gregg CATTON	2:33.239	13:43:24.345	2	Dison Type 64	
29	С	John VILLAGE	2:31.259	13:48:28.983	4	Village V2	

Session Leader History

NO	CL	NAME	FROM LAP	LAPS LED	DISTANCE	VEHICLE
29	С	John VILLAGE	1	1	2.96 miles	Village V2
31	D	Gregg CATTON	2	1	2.96 miles	Dison Type 64
29	С	John VILLAGE	3	4	11.87 miles	Village V2

Flag His	tory	Flag Statistics						
TYPE	TIME OF DAY	TYPE	COUNT	TOTAL LAPS	TOTAL TIME			
GREEN	13:38:07.153	Green	1	6	18:12.491			
FINISH	13:53:32.960	Red	0	0	0.000			
		Safety Car	0	0	0.000			
		FCY	0	0	0.000			

RACE 17 - STATISTICS

CLASS: A 3 Starters

Fastest Lap History

NO	NAME	LAP TIME	TIME OF DAY	LAP	VEHICLE
69	Hugo PICKUP	3:05.901	13:41:13.084	1	Austin 7 Ulster Rep
69	Hugo PICKUP	2:52.558	13:44:05.643	2	Austin 7 Ulster Rep
69	Hugo PICKUP	2:52.175	13:46:57.818	3	Austin 7 Ulster Rep
69	Hugo PICKUP	2:49.240	13:49:47.057	4	Austin 7 Ulster Rep
69	Hugo PICKUP	2:48.738	13:52:35.766	5	Austin 7 Ulster Rep
Lead	ler History				
NO	NAME	FROM LAP	LAPS LED	DISTANCE	VEHICLE
69	Hugo PICKUP	1	6	17.81 miles	Austin 7 Ulster Rep

RACE 17 - STATISTICS

CLASS: B 2 Starters

Fastest Lap History

NO	NAME	LAP TIME	TIME OF DAY	LAP	VEHICLE					
18	Timothy ROEBUCK	2:53.042	13:41:00.200	1	Austin 7 Special					
18	Timothy ROEBUCK	2:42.799	13:43:42.999	2	Austin 7 Special					
18	Timothy ROEBUCK	2:39.745	13:46:22.744	3	Austin 7 Special					
18	Timothy ROEBUCK	2:39.670	13:49:02.414	4	Austin 7 Special					
18	Timothy ROEBUCK	2:38.710	13:54:20.796	6	Austin 7 Special					
Lead	Leader History									
NO	NAME	FROM LAP	LAPS LED	DISTANCE	VEHICLE					
18	Timothy ROEBUCK	1	6	17.81 miles	Austin 7 Special					

RACE 17 - STATISTICS

CLASS: C 10 Starters

Fastest Lap History

NO	NAME	LAP TIME	TIME OF DAY	LAP	VEHICLE
29	John VILLAGE	2:42.228	13:40:49.403	1	Village V2
29	John VILLAGE	2:34.941	13:43:24.323	2	Village V2
29	John VILLAGE	2:33.381	13:45:57.724	3	Village V2
29	John VILLAGE	2:31.259	13:48:28.983	4	Village V2
Leade	er History				
NO	NAME	FROM LAP	LAPS LED	DISTANCE	VEHICLE
29	John VILLAGE	1	6	17.81 miles	Village V2

RACE 17 - STATISTICS

CLASS: D 1 Starters

Fastest Lap History

Gregg CATTON

31

NO	NAME	LAP TIME	TIME OF DAY	LAP	VEHICLE			
31	Gregg CATTON	2:43.909	13:40:51.069	1	Dison Type 64			
31	Gregg CATTON	2:33.239	13:43:24.345	2	Dison Type 64			
31	Gregg CATTON	2:31.390	13:48:29.259	4	Dison Type 64			
Leader History								
NO	NAME	FROM LAP	LAPS LED	DISTANCE	VEHICLE			

6

17.81 miles

Dison Type 64

RELEASED

By RCS on behalf of CoC Lynne Spurr 188960 at 2:48 pm, Jun 23, 2024

RACE NUMBER 22: 6 LAPS

Drop Number	Grid Row		Cars are shown with their number of credit laps ie how many laps they will start with.								
	16										
	15										
	14										
	13										
10	12		4 1		11 1	2.30					
9	11	44 1				2.19					
	10		22 1		6 1						
8	9	69 1				2.04					
7	8		29		31	1.34					
6	7	27				1.23					
5	6		7			1.12					
4	5	99				1.03					
3	4		41			0.21					
	3	13		18							
2	2		26			0.05					
1	1	5				0.00					

Front Of Grid

Issue No 1

Note Credit and Debit Laps

Signed Handicapper

CoC

Issued at 23 Jun 2024 14:20



RACE 22 - CLASSIFICATION

Race Distance: 6 Laps / 17.81 miles



POS	NO	CL	PIC NAME	ENTRY	LAPS	TIME	GAP	DIFF	MPH	BEST	ON
1	41	С	Christopher JONES	DNC LHD	6	16:42.602			63.96	2:39.204	4
2	29	С	2 John VILLAGE	Village V2	6	16:51.206	8.604	8.604	63.41	2:29.899	5
3	31	D	1 Gregg CATTON	Dison Type 64	6	16:51.337	8.735	0.131	63.40	2:28.768	5
4	27	С	3 Richard PRIOR	DNC Mk3	6	17:00.046	17.444	8.709	62.86	2:33.480	2
5	22	Α	1 Charlie PLAIN-JONES	Austin 7 Cowley Special	6	17:08.265	25.663	8.219	51.97	2:54.468	4
6	13	С	4 Ben BOULT	Centaur Mk16	6	17:08.750	26.148	0.485	62.33	2:41.179	4
7	5	С	5 Michael HARVEY	JB Special	6	17:12.716	30.114	3.966	62.09	2:48.016	6
8	7	С	6 Graham WILSON	Time 3B	6	17:12.973	30.371	0.257	62.08	2:36.399	5
9	69	Α	2 Hugo PICKUP	Austin 7 Ulster Rep	6	17:16.228	33.626	3.255	51.57	2:57.179	5
10	99	С	7 David LEWIS	Jeffrey MK1B	6	17:27.343	44.741	11.115	61.22	2:40.591	5
11	26	С	8 Mike WHITBY	Centaur Mk16	6	17:49.187	1:06.585	21.844	59.97	2:53.296	2
				NOT CLASSIFIED							
DNF	6	Α	Richard VERHEYDEN	Austin Ulster Badfrog	5	14:19.207	1 Lap	1 Lap	49.75	2:56.855	3
DNF	18	В	Timothy ROEBUCK	Austin 7 Special	1	3:07.660	5 Laps	4 Laps	56.95	3:07.660	1
				NOT STARTED							
NS	4	С	Richard LONG	JGS 7							
NS	11	В	James MILES	Austin 7 Monoposto							
NS	44	С	Jon MCDONALD	Marrow H750F							
				FASTEST LAP							
	31	D	Gregg CATTON	Dison Type 64	5	2:28.768		71.84 mph		115.62 kph	
	29	С	John VILLAGE	Village V2	5	2:29.899		71.30 mph		114.74 kph	
	22	Α	Charlie PLAIN-JONES	Austin 7 Cowley Special	4	2:54.468		61.26 mph		98.58 kph	
	18	В	Timothy ROEBUCK	Austin 7 Special	1	3:07.660		56.95 mph		91.65 kph	

Clerk Of Course: Lynne Spurr

Weather / Track : Bright / Dry These results are provisional until the conclusion of any judicial and technical matters.

Stewards:

Date: 23/06/2024 Start: 17:45 Finish: 18:02 Snetterton 300: 2.9689 miles

Timekeeper: Rob Cook



Historic 750 Formula Series RACE 22 - LAP ANALYSIS

DIFF = Difference To Personal Best Lap								
P1	41 Christop	her JONES	3					
LAP	LAP TIME	DIFF	MPH	TIME OF DAY				
1 -	3:14.400	35.196	54.97	17:48:44.109				
2 -	2:44.203	4.999	65.09	17:51:28.312				
3 -	2:42.145 (3)	2.941	65.91	17:54:10.457				
4 -	2:39.204 (1)		67.13	17:56:49.661				
5 -	2:42.797	3.593	65.65	17:59:32.458				
6 -	2:39.853 (2)	0.649	66.86	18:02:12.311				
P2	29 John VII	LAGE						
LAP	LAP TIME	DIFF	MPH	TIME OF DAY				
1 -	4:16.235	1:46.336	41.71	17:49:45.944				
2 -	2:32.530	2.631	70.07	17:52:18.474				
3 -	2:31.257 (3)	1.358	70.66	17:54:49.731				
4 -	2:29.995 (2)	0.096	71.25	17:57:19.726				
5 -	2:29.899 (1)		71.30	17:59:49.625				
6 -	2:31.290	1.391	70.64	18:02:20.915				
P3	31 Gregg C	ATTON						
LAP	LAP TIME	DIFF	MPH	TIME OF DAY				
1 -	4:16.561	1:47.793	41.65	17:49:46.270				
2 -	2:32.329	3.561	70.16	17:52:18.599				
3 -	2:31.440	2.672	70.57	17:54:50.039				
4 -	2:31.051 (2)	2.283	70.75	17:57:21.090				
5 -	2:28.768 (1)	0.400	71.84	17:59:49.858				
6 -	2:31.188 (3)	2.420	70.69	18:02:21.046				
P4	27 Richard	PRIOR						
LAP	LAP TIME	DIFF	MPH	TIME OF DAY				
1 -	4:07.877	1:34.397	43.11	17:49:37.586				
2 -	2:33.480 (1)		69.63	17:52:11.066				
3 -	2:33.480 (1) 2:34.728	1.248	69.07	17:54:45.794				
3 - 4 -	2:33.480 (1) 2:34.728 2:36.033	1.248 2.553	69.07 68.49	17:54:45.794 17:57:21.827				
3 - 4 - 5 -	2:33.480 (1) 2:34.728 2:36.033 2:34.041 (3)	1.248 2.553 0.561	69.07 68.49 69.38	17:54:45.794 17:57:21.827 17:59:55.868				
3 - 4 -	2:33.480 (1) 2:34.728 2:36.033	1.248 2.553	69.07 68.49	17:54:45.794 17:57:21.827				
3 - 4 - 5 -	2:33.480 (1) 2:34.728 2:36.033 2:34.041 (3)	1.248 2.553 0.561 0.407	69.07 68.49 69.38 69.45	17:54:45.794 17:57:21.827 17:59:55.868				
3 - 4 - 5 - 6 -	2:33.480 (1) 2:34.728 2:36.033 2:34.041 (3) 2:33.887 (2)	1.248 2.553 0.561 0.407	69.07 68.49 69.38 69.45	17:54:45.794 17:57:21.827 17:59:55.868				
3 - 4 - 5 - 6 - P5 LAP	2:33.480 (1) 2:34.728 2:36.033 2:34.041 (3) 2:33.887 (2) 22 Charlie I LAP TIME 5:25.172	1.248 2.553 0.561 0.407 PLAIN-JON	69.07 68.49 69.38 69.45	17:54:45.794 17:57:21.827 17:59:55.868 18:02:29.755				
3 - 4 - 5 - 6 - P5 LAP	2:33.480 (1) 2:34.728 2:36.033 2:34.041 (3) 2:33.887 (2) 22 Charlie F LAP TIME 5:25.172 2:56.974	1.248 2.553 0.561 0.407 PLAIN-JON DIFF 2:30.704 2.506	69.07 68.49 69.38 69.45 ES MPH 32.86 60.39	17:54:45.794 17:57:21.827 17:59:55.868 18:02:29.755 TIME OF DAY 17:50:54.881 17:53:51.855				
3 - 4 - 5 - 6 - P5 LAP 1 - 2 - 3 -	2:33.480 (1) 2:34.728 2:36.033 2:34.041 (3) 2:33.887 (2) 22 Charlie F LAP TIME 5:25.172 2:56.974 2:55.910 (3)	1.248 2.553 0.561 0.407 PLAIN-JON DIFF 2:30.704	69.07 68.49 69.38 69.45 ES MPH 32.86 60.39 60.75	17:54:45.794 17:57:21.827 17:59:55.868 18:02:29.755 TIME OF DAY 17:50:54.881 17:53:51.855 17:56:47.765				
3 - 4 - 5 - 6 - P5 LAP 1 - 2 - 3 - 4 -	2:33.480 (1) 2:34.728 2:36.033 2:34.041 (3) 2:33.887 (2) 22 Charlie F LAP TIME 5:25.172 2:56.974 2:55.910 (3) 2:54.468 (1)	1.248 2.553 0.561 0.407 PLAIN-JON DIFF 2:30.704 2.506 1.442	69.07 68.49 69.38 69.45 ES MPH 32.86 60.39 60.75 61.26	17:54:45.794 17:57:21.827 17:59:55.868 18:02:29.755 TIME OF DAY 17:50:54.881 17:53:51.855 17:56:47.765 17:59:42.233				
3 - 4 - 5 - 6 - P5 LAP 1 - 2 - 3 -	2:33.480 (1) 2:34.728 2:36.033 2:34.041 (3) 2:33.887 (2) 22 Charlie F LAP TIME 5:25.172 2:56.974 2:55.910 (3)	1.248 2.553 0.561 0.407 PLAIN-JON DIFF 2:30.704 2.506	69.07 68.49 69.38 69.45 ES MPH 32.86 60.39 60.75	17:54:45.794 17:57:21.827 17:59:55.868 18:02:29.755 TIME OF DAY 17:50:54.881 17:53:51.855 17:56:47.765				
3 - 4 - 5 - 6 - P5 LAP 1 - 2 - 3 - 4 -	2:33.480 (1) 2:34.728 2:36.033 2:34.041 (3) 2:33.887 (2) 22 Charlie F LAP TIME 5:25.172 2:56.974 2:55.910 (3) 2:54.468 (1)	1.248 2.553 0.561 0.407 PLAIN-JON DIFF 2:30.704 2.506 1.442 1.273	69.07 68.49 69.38 69.45 ES MPH 32.86 60.39 60.75 61.26	17:54:45.794 17:57:21.827 17:59:55.868 18:02:29.755 TIME OF DAY 17:50:54.881 17:53:51.855 17:56:47.765 17:59:42.233				
3 - 4 - 5 - 6 - P5 LAP 1 - 2 - 3 - 4 - 5 -	2:33.480 (1) 2:34.728 2:36.033 2:34.041 (3) 2:33.887 (2) 22 Charlie F LAP TIME 5:25.172 2:56.974 2:55.910 (3) 2:54.468 (1) 2:55.741 (2)	1.248 2.553 0.561 0.407 PLAIN-JON DIFF 2:30.704 2.506 1.442 1.273	69.07 68.49 69.38 69.45 ES MPH 32.86 60.39 60.75 61.26	17:54:45.794 17:57:21.827 17:59:55.868 18:02:29.755 TIME OF DAY 17:50:54.881 17:53:51.855 17:56:47.765 17:59:42.233				
3 - 4 - 5 - 6 - P5 LAP 1 - 2 - 3 - 4 - 5 - P6 LAP 1 - 1 - 1 - 1 - 1 - 1 - 1 - 1 - 1 - 1	2:33.480 (1) 2:34.728 2:36.033 2:34.041 (3) 2:33.887 (2) 22 Charlie F LAP TIME 5:25.172 2:56.974 2:55.910 (3) 2:54.468 (1) 2:55.741 (2) LAP TIME 3:14.019	1.248 2.553 0.561 0.407 PLAIN-JON DIFF 2:30.704 2.506 1.442 1.273 JLT DIFF 32.840	69.07 68.49 69.38 69.45 ES MPH 32.86 60.39 60.75 61.26 60.81 MPH 55.08	17:54:45.794 17:57:21.827 17:59:55.868 18:02:29.755 TIME OF DAY 17:50:54.881 17:53:51.855 17:56:47.765 17:59:42.233 18:02:37.974 TIME OF DAY 17:48:43.728				
3 - 4 - 5 - 6 - P5 LAP 1 - 2 - 3 - 4 - 5 - P6 LAP 1 - 2 - 2 - 2 - 2 - 2 - 2 - 2 - 2 - 2 -	2:33.480 (1) 2:34.728 2:36.033 2:34.041 (3) 2:33.887 (2) 22 Charlie F LAP TIME 5:25.172 2:56.974 2:55.910 (3) 2:54.468 (1) 2:55.741 (2) LAP TIME 3:14.019 2:44.412	1.248 2.553 0.561 0.407 PLAIN-JON DIFF 2:30.704 2.506 1.442 1.273 JLT DIFF 32.840 3.233	69.07 68.49 69.38 69.45 ES MPH 32.86 60.39 60.75 61.26 60.81 MPH 55.08 65.00	17:54:45.794 17:57:21.827 17:59:55.868 18:02:29.755 TIME OF DAY 17:50:54.881 17:53:51.855 17:56:47.765 17:59:42.233 18:02:37.974 TIME OF DAY 17:48:43.728 17:51:28.140				
3 - 4 - 5 - 6 - P5 LAP 1 - 2 - 3 - 4 - 5 - P6 LAP 1 - 2 - 3 - 3 - 4 - 5 - AP	2:33.480 (1) 2:34.728 2:36.033 2:34.041 (3) 2:33.887 (2) 22 Charlie F LAP TIME 5:25.172 2:56.974 2:55.910 (3) 2:54.468 (1) 2:55.741 (2) LAP TIME 3:14.019 2:44.412 2:41.835 (2)	1.248 2.553 0.561 0.407 PLAIN-JON DIFF 2:30.704 2.506 1.442 1.273 JLT DIFF 32.840	69.07 68.49 69.38 69.45 ES MPH 32.86 60.39 60.75 61.26 60.81 MPH 55.08 65.00 66.04	17:54:45.794 17:57:21.827 17:59:55.868 18:02:29.755 TIME OF DAY 17:50:54.881 17:53:51.855 17:56:47.765 17:59:42.233 18:02:37.974 TIME OF DAY 17:48:43.728 17:51:28.140 17:54:09.975				
3 - 4 - 5 - 6 - P5 LAP 1 - 2 - 3 - 4 - 5 - P6 LAP 1 - 2 - 3 - 4 - 5 - AP	2:33.480 (1) 2:34.728 2:36.033 2:34.041 (3) 2:33.887 (2) 22 Charlie F LAP TIME 5:25.172 2:56.974 2:55.910 (3) 2:54.468 (1) 2:55.741 (2) 13 Ben BOU LAP TIME 3:14.019 2:44.412 2:41.835 (2) 2:41.179 (1)	1.248 2.553 0.561 0.407 PLAIN-JON DIFF 2:30.704 2.506 1.442 1.273 JLT DIFF 32.840 3.233 0.656	69.07 68.49 69.38 69.45 ES MPH 32.86 60.39 60.75 61.26 60.81 MPH 55.08 65.00 66.04 66.31	17:54:45.794 17:57:21.827 17:59:55.868 18:02:29.755 TIME OF DAY 17:50:54.881 17:53:51.855 17:56:47.765 17:59:42.233 18:02:37.974 TIME OF DAY 17:48:43.728 17:51:28.140 17:54:09.975 17:56:51.154				
3 - 4 - 5 - 6 - P5 LAP 1 - 2 - 3 - 4 - 5 - P6 LAP 1 - 2 - 3 - 4 - 5 - LAP	2:33.480 (1) 2:34.728 2:36.033 2:34.041 (3) 2:33.887 (2) 22 Charlie F LAP TIME 5:25.172 2:56.974 2:55.910 (3) 2:54.468 (1) 2:55.741 (2) LAP TIME 3:14.019 2:44.412 2:41.835 (2) 2:41.179 (1) 2:42.336 (3)	1.248 2.553 0.561 0.407 PLAIN-JON DIFF 2:30.704 2.506 1.442 1.273 JLT DIFF 32.840 3.233 0.656 1.157	69.07 68.49 69.38 69.45 ES MPH 32.86 60.39 60.75 61.26 60.81 MPH 55.08 65.00 66.04 66.31 65.83	17:54:45.794 17:57:21.827 17:59:55.868 18:02:29.755 TIME OF DAY 17:50:54.881 17:53:51.855 17:56:47.765 17:59:42.233 18:02:37.974 TIME OF DAY 17:48:43.728 17:51:28.140 17:54:09.975 17:56:51.154 17:59:33.490				
3 - 4 - 5 - 6 - P5 LAP 1 - 2 - 3 - 4 - 5 - P6 LAP 1 - 2 - 3 - 4 - 5 - 6 - 6 -	2:33.480 (1) 2:34.728 2:36.033 2:34.041 (3) 2:33.887 (2) 22 Charlie F LAP TIME 5:25.172 2:56.974 2:55.910 (3) 2:54.468 (1) 2:55.741 (2) 13 Ben BOU LAP TIME 3:14.019 2:44.412 2:41.835 (2) 2:41.179 (1) 2:42.336 (3) 3:04.969	1.248 2.553 0.561 0.407 PLAIN-JON DIFF 2:30.704 2.506 1.442 1.273 JLT DIFF 32.840 3.233 0.656 1.157 23.790	69.07 68.49 69.38 69.45 ES MPH 32.86 60.39 60.75 61.26 60.81 MPH 55.08 65.00 66.04 66.31	17:54:45.794 17:57:21.827 17:59:55.868 18:02:29.755 TIME OF DAY 17:50:54.881 17:53:51.855 17:56:47.765 17:59:42.233 18:02:37.974 TIME OF DAY 17:48:43.728 17:51:28.140 17:54:09.975 17:56:51.154				
3 - 4 - 5 - 6 - P5 LAP 1 - 2 - 3 - 4 - 5 - 6 LAP 1 - 2 - 3 - 4 - 5 - 6 - P7	2:33.480 (1) 2:34.728 2:36.033 2:34.041 (3) 2:33.887 (2) 22 Charlie I LAP TIME 5:25.172 2:56.974 2:55.910 (3) 2:54.468 (1) 2:55.741 (2) 13 Ben BOU LAP TIME 3:14.019 2:44.412 2:41.835 (2) 2:41.179 (1) 2:42.336 (3) 3:04.969 5 Michael	1.248 2.553 0.561 0.407 PLAIN-JON DIFF 2:30.704 2.506 1.442 1.273 JLT DIFF 32.840 3.233 0.656 1.157 23.790 HARVEY	69.07 68.49 69.38 69.45 ES MPH 32.86 60.39 60.75 61.26 60.81 MPH 55.08 65.00 66.04 66.31 65.83 57.78	17:54:45.794 17:57:21.827 17:59:55.868 18:02:29.755 TIME OF DAY 17:50:54.881 17:53:51.855 17:56:47.765 17:59:42.233 18:02:37.974 TIME OF DAY 17:48:43.728 17:51:28.140 17:56:51.154 17:59:33.490 18:02:38.459				
3 - 4 - 5 - 6 - P5 LAP 1 - 2 - 3 - 4 - 5 - EAP 1 - 2 - 3 - 4 - 5 - 6 - P7 LAP	2:33.480 (1) 2:34.728 2:36.033 2:34.041 (3) 2:33.887 (2) 22 Charlie F LAP TIME 5:25.172 2:56.974 2:55.910 (3) 2:54.468 (1) 2:55.741 (2) 13 Ben BOU LAP TIME 3:14.019 2:44.412 2:41.835 (2) 2:41.179 (1) 2:42.336 (3) 3:04.969 5 Michael LAP TIME	1.248 2.553 0.561 0.407 PLAIN-JON DIFF 2:30.704 2.506 1.442 1.273 JLT DIFF 32.840 3.233 0.656 1.157 23.790 HARVEY DIFF	69.07 68.49 69.38 69.45 ES MPH 32.86 60.39 60.75 61.26 60.81 MPH 55.08 65.00 66.04 66.31 65.83 57.78	17:54:45.794 17:57:21.827 17:59:55.868 18:02:29.755 TIME OF DAY 17:50:54.881 17:53:51.855 17:56:47.765 17:59:42.233 18:02:37.974 TIME OF DAY 17:48:43.728 17:51:28.140 17:54:09.975 17:56:51.154 17:59:33.490 18:02:38.459				
3 - 4 - 5 - 6 - P5 LAP 1 - 2 - 3 - 4 - 5 - 6 - P6 LAP 1 - 2 - 3 - 4 - 5 - 6 - P7 LAP 1 - 1 - 1 - 1 - 1 - 1 - 1 - 1 - 1 - 1	2:33.480 (1) 2:34.728 2:36.033 2:34.041 (3) 2:33.887 (2) 22 Charlie F LAP TIME 5:25.172 2:56.974 2:55.910 (3) 2:54.468 (1) 2:55.741 (2) 13 Ben BOU LAP TIME 3:14.019 2:44.412 2:41.835 (2) 2:41.179 (1) 2:42.336 (3) 3:04.969 5 Michael LAP TIME 3:03.408	1.248 2.553 0.561 0.407 PLAIN-JON DIFF 2:30.704 2.506 1.442 1.273 JLT DIFF 32.840 3.233 0.656 1.157 23.790 HARVEY DIFF 15.392	69.07 68.49 69.38 69.45 ES MPH 32.86 60.39 60.75 61.26 60.81 MPH 55.08 65.00 66.04 66.31 65.83 57.78 MPH 58.27	17:54:45.794 17:57:21.827 17:59:55.868 18:02:29.755 TIME OF DAY 17:50:54.881 17:53:51.855 17:56:47.765 17:59:42.233 18:02:37.974 TIME OF DAY 17:48:43.728 17:51:28.140 17:54:09.975 17:56:51.154 17:59:33.490 18:02:38.459 TIME OF DAY 17:48:33.117				
3 - 4 - 5 - 6 - P5 LAP 1 - 2 - 3 - 4 - 5 - 6 - LAP 1 - 2 - 3 - 4 - 5 - 6 - P7 LAP 1 - 2 - 3 - 4 - 5 - 6 - CAP	2:33.480 (1) 2:34.728 2:36.033 2:34.041 (3) 2:33.887 (2) 22 Charlie F LAP TIME 5:25.172 2:56.974 2:55.910 (3) 2:54.468 (1) 2:55.741 (2) 13 Ben BOU LAP TIME 3:14.019 2:44.412 2:41.835 (2) 2:41.179 (1) 2:42.336 (3) 3:04.969 5 Michael LAP TIME 3:03.408 2:51.961	1.248 2.553 0.561 0.407 PLAIN-JON DIFF 2:30.704 2.506 1.442 1.273 JLT DIFF 32.840 3.233 0.656 1.157 23.790 HARVEY DIFF 15.392 3.945	69.07 68.49 69.38 69.45 ES MPH 32.86 60.39 60.75 61.26 60.81 MPH 55.08 65.00 66.04 66.31 65.83 57.78 MPH 58.27 62.15	17:54:45.794 17:57:21.827 17:59:55.868 18:02:29.755 TIME OF DAY 17:50:54.881 17:53:51.855 17:56:47.765 17:59:42.233 18:02:37.974 TIME OF DAY 17:48:43.728 17:51:28.140 17:54:09.975 17:56:51.154 17:59:33.490 18:02:38.459 TIME OF DAY 17:48:33.117 17:51:25.078				
3 - 4 - 5 - 6 - P5 LAP 1 - 2 - 3 - 4 - 5 - P6 LAP 1 - 2 - 3 - 4 - 6 - P7 LAP	2:33.480 (1) 2:34.728 2:36.033 2:34.041 (3) 2:33.887 (2) 22 Charlie F LAP TIME 5:25.172 2:56.974 2:55.910 (3) 2:54.468 (1) 2:55.741 (2) 13 Ben BOU LAP TIME 3:14.019 2:44.412 2:41.835 (2) 2:41.179 (1) 2:42.336 (3) 3:04.969 5 Michael LAP TIME 3:03.408	1.248 2.553 0.561 0.407 PLAIN-JON DIFF 2:30.704 2.506 1.442 1.273 JLT DIFF 32.840 3.233 0.656 1.157 23.790 HARVEY DIFF 15.392	69.07 68.49 69.38 69.45 ES MPH 32.86 60.39 60.75 61.26 60.81 MPH 55.08 65.00 66.04 66.31 65.83 57.78 MPH 58.27	17:54:45.794 17:57:21.827 17:59:55.868 18:02:29.755 TIME OF DAY 17:50:54.881 17:53:51.855 17:56:47.765 17:59:42.233 18:02:37.974 TIME OF DAY 17:48:43.728 17:51:28.140 17:54:09.975 17:56:51.154 17:59:33.490 18:02:38.459 TIME OF DAY 17:48:33.117				

DIFF =	Difference To Pers	sonal Best Lap		
5 -	2:50.608	2.592	62.64	17:59:54.409
6 -	2:48.016 (1)		63.61	18:02:42.425
P8	7 Graham	WILSON		
LAP	LAP TIME	DIFF	MPH	TIME OF DAY
1 -	4:00.897	1:24.498	44.36	17:49:30.606
2 -	2:39.224	2.825	67.12	17:52:09.830
3 -	2:37.666 (2)	1.267	67.78	17:54:47.496
4 -	2:37.738 (3)	1.339	67.75	17:57:25.234
5 - 6 -	2:36.399 (1) 2:41.049	4.650	68.33 66.36	18:00:01.633 18:02:42.682
				10.02.12.002
P9	69 Hugo Pl	CKUP		
LAP	LAP TIME	DIFF	MPH	TIME OF DAY
1 -	5:15.905	2:18.726	33.83	17:50:45.614
2 -	3:04.269	7.090	58.00	17:53:49.883
3 -	2:59.399 (2)	2.220	59.57	17:56:49.282
4 - 5 -	2:59.476 (3) 2:57.179 (1)	2.297	59.55 60.32	17:59:48.758 18:02:45.937
	2:57.179 (1)		00.32	16.02.45.937
P10	99 David LE	EWIS		
LAP	LAP TIME	DIFF	MPH	TIME OF DAY
1 -	3:54.310	1:13.719	45.61	17:49:24.019
2 -	2:42.081	1.490	65.94	17:52:06.100
3 -	2:41.552 (2)	0.961	66.15	17:54:47.652
4 - 5 -	2:41.634 (3)	1.043	66.12	17:57:29.286 18:00:09.877
3 -	2:40.591 (1)		66.55	10.00.09.011
6 -	2.47 175	6 584	63 93	18:02:57 052
6 -	2:47.175	6.584	63.93	18:02:57.052
6 - P11	2:47.175 26 Mike Wh		63.93	18:02:57.052
			63.93 MPH	18:02:57.052 TIME OF DAY
P11	26 Mike WH LAP TIME 3:05.497	HITBY		
P11 LAP 1 - 2 -	26 Mike WH LAP TIME 3:05.497 2:53.296 (1)	DIFF 12.201	MPH 57.61 61.67	TIME OF DAY 17:48:35.206 17:51:28.502
P11 LAP 1 - 2 - 3 -	26 Mike WH LAP TIME 3:05.497 2:53.296 (1) 2:58.855	DIFF 12.201 5.559	MPH 57.61 61.67 59.75	TIME OF DAY 17:48:35.206 17:51:28.502 17:54:27.357
P11 LAP 1 - 2 - 3 - 4 -	26 Mike WH LAP TIME 3:05.497 2:53.296 (1) 2:58.855 2:54.838 (2)	DIFF 12.201 5.559 1.542	MPH 57.61 61.67 59.75 61.13	TIME OF DAY 17:48:35.206 17:51:28.502 17:54:27.357 17:57:22.195
P11 LAP 1 - 2 - 3 -	26 Mike WH LAP TIME 3:05.497 2:53.296 (1) 2:58.855	DIFF 12.201 5.559	MPH 57.61 61.67 59.75	TIME OF DAY 17:48:35.206 17:51:28.502 17:54:27.357
P11 LAP 1 - 2 - 3 - 4 - 5 - 6 -	26 Mike WH LAP TIME 3:05.497 2:53.296 (1) 2:58.855 2:54.838 (2) 2:58.249 (3) 2:58.452	DIFF 12.201 5.559 1.542 4.953 5.156	MPH 57.61 61.67 59.75 61.13 59.96 59.89	TIME OF DAY 17:48:35.206 17:51:28.502 17:54:27.357 17:57:22.195 18:00:20.444
P11 LAP 1 - 2 - 3 - 4 - 5 - 6 - P12	26 Mike WH LAP TIME 3:05.497 2:53.296 (1) 2:58.855 2:54.838 (2) 2:58.249 (3) 2:58.452 6 Richard	DIFF 12.201 5.559 1.542 4.953 5.156 VERHEYDE	MPH 57.61 61.67 59.75 61.13 59.96 59.89	TIME OF DAY 17:48:35.206 17:51:28.502 17:54:27.357 17:57:22.195 18:00:20.444 18:03:18.896
P11 LAP 1 - 2 - 3 - 4 - 5 - 6 -	26 Mike WH LAP TIME 3:05.497 2:53.296 (1) 2:58.855 2:54.838 (2) 2:58.249 (3) 2:58.452	DIFF 12.201 5.559 1.542 4.953 5.156	MPH 57.61 61.67 59.75 61.13 59.96 59.89	TIME OF DAY 17:48:35.206 17:51:28.502 17:54:27.357 17:57:22.195 18:00:20.444
P11 LAP 1 - 2 - 3 - 4 - 5 - 6 - P12 LAP	26 Mike WH LAP TIME 3:05.497 2:53.296 (1) 2:58.855 2:54.838 (2) 2:58.249 (3) 2:58.452 6 Richard LAP TIME 5:26.013	DIFF 12.201 5.559 1.542 4.953 5.156 VERHEYDE DIFF 2:29.158	MPH 57.61 61.67 59.75 61.13 59.96 59.89 EN MPH 32.78	TIME OF DAY 17:48:35.206 17:51:28.502 17:54:27.357 17:57:22.195 18:00:20.444 18:03:18.896 TIME OF DAY 17:50:55.722
P11 LAP 1 - 2 - 3 - 4 - 5 - 6 - P12 LAP 1 - 2	26 Mike WH LAP TIME 3:05.497 2:53.296 (1) 2:58.855 2:54.838 (2) 2:58.249 (3) 2:58.452 6 Richard LAP TIME 5:26.013 2:57.267 (2)	DIFF 12.201 5.559 1.542 4.953 5.156 VERHEYDE	MPH 57.61 61.67 59.75 61.13 59.96 59.89 EN MPH 32.78 60.29	TIME OF DAY 17:48:35.206 17:51:28.502 17:54:27.357 17:57:22.195 18:00:20.444 18:03:18.896 TIME OF DAY 17:50:55.722 17:53:52.989
P11 LAP 1 - 2 - 3 - 4 - 5 - 6 - P12 LAP 1 - 2 - 3 - 3 - 4 - 5 - 6 - 1 - 5	26 Mike WH LAP TIME 3:05.497 2:53.296 (1) 2:58.855 2:54.838 (2) 2:58.249 (3) 2:58.452 6 Richard LAP TIME 5:26.013 2:57.267 (2) 2:56.855 (1)	DIFF 12.201 5.559 1.542 4.953 5.156 VERHEYDE DIFF 2:29.158 0.412	MPH 57.61 61.67 59.75 61.13 59.96 59.89 EN MPH 32.78 60.29 60.43	TIME OF DAY 17:48:35.206 17:51:28.502 17:54:27.357 17:57:22.195 18:00:20.444 18:03:18.896 TIME OF DAY 17:50:55.722 17:53:52.989 17:56:49.844
P11 LAP 1 - 2 - 3 - 4 - 5 - 6 - P12 LAP 1 - 2	26 Mike WH LAP TIME 3:05.497 2:53.296 (1) 2:58.855 2:54.838 (2) 2:58.249 (3) 2:58.452 6 Richard LAP TIME 5:26.013 2:57.267 (2)	DIFF 12.201 5.559 1.542 4.953 5.156 VERHEYDE DIFF 2:29.158	MPH 57.61 61.67 59.75 61.13 59.96 59.89 EN MPH 32.78 60.29	TIME OF DAY 17:48:35.206 17:51:28.502 17:54:27.357 17:57:22.195 18:00:20.444 18:03:18.896 TIME OF DAY 17:50:55.722 17:53:52.989
P11 LAP 1 - 2 - 3 - 4 - 5 - 6 - P12 LAP 1 - 2 - 3 - 3 - 4 - 5 - 6 - 1 - 5	26 Mike WH LAP TIME 3:05.497 2:53.296 (1) 2:58.855 2:54.838 (2) 2:58.249 (3) 2:58.452 6 Richard LAP TIME 5:26.013 2:57.267 (2) 2:56.855 (1)	DIFF 12.201 5.559 1.542 4.953 5.156 VERHEYDE DIFF 2:29.158 0.412 2.217	MPH 57.61 61.67 59.75 61.13 59.96 59.89 EN MPH 32.78 60.29 60.43 59.68	TIME OF DAY 17:48:35.206 17:51:28.502 17:54:27.357 17:57:22.195 18:00:20.444 18:03:18.896 TIME OF DAY 17:50:55.722 17:53:52.989 17:56:49.844
P11 LAP 1 - 2 - 3 - 4 - 5 - 6 - P12 LAP 1 - 2 - 3 - 4 - 4 - 4 - 4 - 4 - 4 - 4 - 4 - 4	26 Mike WH LAP TIME 3:05.497 2:53.296 (1) 2:58.855 2:54.838 (2) 2:58.249 (3) 2:58.452 6 Richard LAP TIME 5:26.013 2:57.267 (2) 2:56.855 (1) 2:59.072 (3)	DIFF 12.201 5.559 1.542 4.953 5.156 VERHEYDE DIFF 2:29.158 0.412 2.217	MPH 57.61 61.67 59.75 61.13 59.96 59.89 EN MPH 32.78 60.29 60.43 59.68	TIME OF DAY 17:48:35.206 17:51:28.502 17:54:27.357 17:57:22.195 18:00:20.444 18:03:18.896 TIME OF DAY 17:50:55.722 17:53:52.989 17:56:49.844
P11 LAP 1 - 2 - 3 - 4 - 5 - 6 - P12 LAP 1 - 2 - 3 - 4	26 Mike WH LAP TIME 3:05.497 2:53.296 (1) 2:58.855 2:54.838 (2) 2:58.249 (3) 2:58.452 6 Richard LAP TIME 5:26.013 2:57.267 (2) 2:56.855 (1) 2:59.072 (3) 18 Timothy	DIFF 12.201 5.559 1.542 4.953 5.156 VERHEYDE DIFF 2:29.158 0.412 2.217 ROEBUCK	MPH 57.61 61.67 59.75 61.13 59.96 59.89 EN MPH 32.78 60.29 60.43 59.68	TIME OF DAY 17:48:35.206 17:51:28.502 17:54:27.357 17:57:22.195 18:00:20.444 18:03:18.896 TIME OF DAY 17:50:55.722 17:53:52.989 17:56:49.844 17:59:48.916
P11 LAP 1 - 2 - 3 - 4 - 5 - 6 - P12 LAP 1 - 2 - 3 - 4 - P13 LAP	26 Mike WHA LAP TIME 3:05.497 2:53.296 (1) 2:58.855 2:54.838 (2) 2:58.249 (3) 2:58.452 6 Richard LAP TIME 5:26.013 2:57.267 (2) 2:56.855 (1) 2:59.072 (3) 18 Timothy LAP TIME	DIFF 12.201 5.559 1.542 4.953 5.156 VERHEYDE DIFF 2:29.158 0.412 2.217 ROEBUCK	MPH 57.61 61.67 59.75 61.13 59.96 59.89 EN MPH 32.78 60.29 60.43 59.68	TIME OF DAY 17:48:35.206 17:51:28.502 17:54:27.357 17:57:22.195 18:00:20.444 18:03:18.896 TIME OF DAY 17:50:55.722 17:53:52.989 17:56:49.844 17:59:48.916
P11 LAP 1 - 2 - 3 - 4 - 5 - 6 - P12 LAP 1 - 2 - 3 - 4 - P13 LAP	26 Mike WHA LAP TIME 3:05.497 2:53.296 (1) 2:58.855 2:54.838 (2) 2:58.249 (3) 2:58.452 6 Richard LAP TIME 5:26.013 2:57.267 (2) 2:56.855 (1) 2:59.072 (3) 18 Timothy LAP TIME	DIFF 12.201 5.559 1.542 4.953 5.156 VERHEYDE DIFF 2:29.158 0.412 2.217 ROEBUCK	MPH 57.61 61.67 59.75 61.13 59.96 59.89 EN MPH 32.78 60.29 60.43 59.68	TIME OF DAY 17:48:35.206 17:51:28.502 17:54:27.357 17:57:22.195 18:00:20.444 18:03:18.896 TIME OF DAY 17:50:55.722 17:53:52.989 17:56:49.844 17:59:48.916
P11 LAP 1 - 2 - 3 - 4 - 5 - 6 - P12 LAP 1 - 2 - 3 - 4 - P13 LAP	26 Mike WHA LAP TIME 3:05.497 2:53.296 (1) 2:58.855 2:54.838 (2) 2:58.249 (3) 2:58.452 6 Richard LAP TIME 5:26.013 2:57.267 (2) 2:56.855 (1) 2:59.072 (3) 18 Timothy LAP TIME	DIFF 12.201 5.559 1.542 4.953 5.156 VERHEYDE DIFF 2:29.158 0.412 2.217 ROEBUCK	MPH 57.61 61.67 59.75 61.13 59.96 59.89 EN MPH 32.78 60.29 60.43 59.68	TIME OF DAY 17:48:35.206 17:51:28.502 17:54:27.357 17:57:22.195 18:00:20.444 18:03:18.896 TIME OF DAY 17:50:55.722 17:53:52.989 17:56:49.844 17:59:48.916
P11 LAP 1 - 2 - 3 - 4 - 5 - 6 - P12 LAP 1 - 2 - 3 - 4 - P13 LAP	26 Mike WHA LAP TIME 3:05.497 2:53.296 (1) 2:58.855 2:54.838 (2) 2:58.249 (3) 2:58.452 6 Richard LAP TIME 5:26.013 2:57.267 (2) 2:56.855 (1) 2:59.072 (3) 18 Timothy LAP TIME	DIFF 12.201 5.559 1.542 4.953 5.156 VERHEYDE DIFF 2:29.158 0.412 2.217 ROEBUCK	MPH 57.61 61.67 59.75 61.13 59.96 59.89 EN MPH 32.78 60.29 60.43 59.68	TIME OF DAY 17:48:35.206 17:51:28.502 17:54:27.357 17:57:22.195 18:00:20.444 18:03:18.896 TIME OF DAY 17:50:55.722 17:53:52.989 17:56:49.844 17:59:48.916

Weather / Track : Bright / Dry

Snetterton 300: 2.9689 miles Date: 23/06/2024 Start: 17:45 Finish: 18:02

RACE 22 - LAP CHART

LAP	1 @	17:48:33.117	LAP	2 @	17:51:25.078	LAP	3 @	17:54:09.975	L/	۱P	4 @	17:56:49.661	LAF	P 5 @	17:59:32.458
NO	BEHIND	LAP TIME	NO	BEHIND	LAP TIME	NO	BEHIND	LAP TIME	N	0	BEHIND	LAP TIME	NC	BEHIND	LAP TIME
5		3:03.408	5		2:51.961	13		2:41.835		41		2:39.204	41		2:42.797
26	2.089	3:05.497	13	3.062	2:44.412	41	0.482	2:42.145		6	1 Lap	2:56.855	13	1.032	2:42.336
18	4.252	3:07.660	41	3.234	2:44.203	5	4.459	2:49.356		13	1.493	2:41.179	22	l 1 Lap	2:54.468
13	10.611	3:14.019	26	3.424	2:53.296	26	17.382	2:58.855		5	14.140	2:49.367	69	1 Lap	2:59.476
41	10.992	3:14.400	99	41.022	2:42.081	27	35.819	2:34.728		29	30.065	2:29.995	6	1 Lap	2:59.072
99	50.902	3:54.310	7	44.752	2:39.224	7	37.521	2:37.666	;	31	31.429	2:31.051	29	17.167	2:29.899
7	57.489	4:00.897	27	45.988	2:33.480	99	37.677	2:41.552		27	32.166	2:36.033	31	17.400	2:28.768
27	1:04.469	4:07.877	29	53.396	2:32.530	29	39.756	2:31.257	:	26	32.534	2:54.838		21.951	2:50.608
29	1:12.827	4:16.235	31	53.521	2:32.329	31	40.064	2:31.440		7	35.573	2:37.738	27	23.410	2:34.041
31	1:13.153	4:16.561	69	2:24.805	3:04.269	22	2:37.790	2:55.910	,	99	39.625	2:41.634	7	29.175	2:36.399
69	2:12.497	5:15.905	22	2:26.777	2:56.974	69	2:39.307	2:59.399					99	37.419	2:40.591
22	2:21.764	5:25.172	6	2:27.911	2:57.267								26	47.986	2:58.249
6	2:22.605	5:26.013													

Historic 750 Formula Series RACE 22 - LAP CHART

LAP	6 @	18:02:12.311
NO	BEHIND	LAP TIME
41		2:39.853
29	8.604	2:31.290
31	8.735	2:31.188
27	17.444	2:33.887
22	1 Lap	2:55.741
13	26.148	3:04.969
5	30.114	2:48.016
7	30.371	2:41.049
69	1 Lap	2:57.179
99	44.741	2:47.175
26	1:06.585	2:58.452

Results can be found at www.tsl-timing.com

Historic 750 Formula Series RACE 22 - POSITION CHART

		Lap			2	3	4	2	9
No	Name	Pos		1	.4	(*)	4	3)	9
6	VERHEYDEN		1	5	5	13	41	41	41
22	PLAIN-JONES		2	26	13	41	13	13	29
69	PICKUP		3	18	41	5	5	29	31
11	MILES		4	13	26	26	29	31	27
18	ROEBUCK		5	41	99	27	31	5	13
4	LONG		6	99	7	7	27	27	5
5	HARVEY		7	7	27	99	26	7	7
7	WILSON		8	27	29	29	7	99	99
13	BOULT		9	29	31	31	99	26	26
26	WHITBY		10	31	69	22	22	22	
27	PRIOR		11	69	22	69	69	69	
29	VILLAGE		12	22	6	6	6		
41	JONES		13	6					
44	MCDONALD		14						
99	LEWIS		15						
31	CATTON		16						

RACE 22 - STATISTICS

Competitors Started 13

 Planned Start
 2024-06-23 @ 17:35:00.000

 Actual Start
 2024-06-23 @ 17:45:29.708

 Finish Time
 2024-06-23 @ 18:02:09.529

Track Length 2.9689mi.

Total Laps 75

Total Distance Covered 222.6683mi.

Session Fastest Lap History

NO	CL	NAME	LAP TIME	TIME OF DAY	LAP	VEHICLE	
5	С	Michael HARVEY	3:03.408	17:48:33.165	1	JB Special	
5	С	Michael HARVEY	2:51.961	17:51:25.125	2	JB Special	
13	С	Ben BOULT	2:44.412	17:51:28.163	2	Centaur Mk16	
41	С	Christopher JONES	2:44.203	17:51:28.322	2	DNC LHD	
99	С	David LEWIS	2:42.081	17:52:06.112	2	Jeffrey MK1B	
7	С	Graham WILSON	2:39.224	17:52:09.852	2	Time 3B	
27	С	Richard PRIOR	2:33.480	17:52:11.083	2	DNC Mk3	
29	С	John VILLAGE	2:32.530	17:52:18.495	2	Village V2	
31	D	Gregg CATTON	2:32.329	17:52:18.605	2	Dison Type 64	
29	С	John VILLAGE	2:31.257	17:54:49.750	3	Village V2	
29	С	John VILLAGE	2:29.995	17:57:19.746	4	Village V2	
29	С	John VILLAGE	2:29.899	17:59:49.645	5	Village V2	
31	D	Gregg CATTON	2:28.768	17:59:49.862	5	Dison Type 64	

Session Leader History

NO	CL	NAME	FROM LAP	LAPS LED	DISTANCE	VEHICLE
5	С	Michael HARVEY	1	2	5.93 miles	JB Special
13	С	Ben BOULT	3	1	2.96 miles	Centaur Mk16
41	С	Christopher JONES	4	3	8.90 miles	DNC LHD

Flag History Flag Statistics

TYPE	TIME OF DAY	TYPE	COUNT	TOTAL LAPS	TOTAL TIME
GREEN	17:45:29.708	Green	1	6	19:16.396
FINISH	18:02:09.529	Red	0	0	0.000
		Safety Car	0	0	0.000
		FCY	0	0	0.000

RACE 22 - STATISTICS

CLASS: A 3 Starters

Fastest Lap History

NO	NAME	LAP TIME	TIME OF DAY	LAP	VEHICLE
69	Hugo PICKUP	5:15.905	17:50:45.644	1	Austin 7 Ulster Rep
69	Hugo PICKUP	3:04.269	17:53:49.913	2	Austin 7 Ulster Rep
22	Charlie PLAIN-JONES	2:56.974	17:53:51.872	2	Austin 7 Cowley Special
22	Charlie PLAIN-JONES	2:55.910	17:56:47.782	3	Austin 7 Cowley Special
22	Charlie PLAIN-JONES	2:54.468	17:59:42.249	4	Austin 7 Cowley Special

Leader History

NO	NAME	FROM LAP	LAPS LED	DISTANCE	VEHICLE
69	Hugo PICKUP	1	2	5.93 miles	Austin 7 Ulster Rep
22	Charlie PLAIN-JONES	3	3	8.90 miles	Austin 7 Cowley Special

RACE 22 - STATISTICS

CLASS: B 1 Starters

Fastest Lap History

NO	NAME	LAP TIME	TIME OF DAY	LAP	VEHICLE
18	Timothy ROEBUCK	3:07.660	17:48:37.373	1	Austin 7 Special

Leader History

18	Timothy ROEBUCK	1	1	2.96 miles	Austin 7 Special	
NO	NAME	FROM LAP	LAPS LED	DISTANCE	VEHICLE	

RACE 22 - STATISTICS

CLASS: C 8 Starters

Fastest Lap History

NO	NAME	LAP TIME	TIME OF DAY	LAP	VEHICLE	
5	Michael HARVEY	3:03.408	17:48:33.165	1	JB Special	
5	Michael HARVEY	2:51.961	17:51:25.125	2	JB Special	
13	Ben BOULT	2:44.412	17:51:28.163	2	Centaur Mk16	
41	Christopher JONES	2:44.203	17:51:28.322	2	DNC LHD	
99	David LEWIS	2:42.081	17:52:06.112	2	Jeffrey MK1B	
7	Graham WILSON	2:39.224	17:52:09.852	2	Time 3B	
27	Richard PRIOR	2:33.480	17:52:11.083	2	DNC Mk3	
29	John VILLAGE	2:32.530	17:52:18.495	2	Village V2	
29	John VILLAGE	2:31.257	17:54:49.750	3	Village V2	
29	John VILLAGE	2:29.995	17:57:19.746	4	Village V2	
29	John VILLAGE	2:29.899	17:59:49.645	5	Village V2	

Leader History

NO	NAME	FROM LAP	LAPS LED	DISTANCE	VEHICLE
5	Michael HARVEY	1	2	5.93 miles	JB Special
13	Ben BOULT	3	1	2.96 miles	Centaur Mk16
41	Christopher JONES	4	3	8.90 miles	DNC LHD

RACE 22 - STATISTICS

Gregg CATTON

CLASS: D 1 Starters

Fastest Lap History

31

NO	NAME	LAP TIME	TIME OF DAY	LAP	VEHICLE		
31	Gregg CATTON	4:16.561	17:49:46.275	1	Dison Type 64		
31	Gregg CATTON	2:32.329	17:52:18.605	2	Dison Type 64		
31	Gregg CATTON	2:31.440	17:54:50.044	3	Dison Type 64		
31	Gregg CATTON	2:31.051	17:57:21.097	4	Dison Type 64		
31	Gregg CATTON	2:28.768	17:59:49.862	5	Dison Type 64		
Leader History							
NO	NAME	FROM LAP	LAPS LED	DISTANCE	VEHICLE		

6

17.81 miles Dison Type 64